

Catalog #:

Project:

Date:

Type:

Notes:

# 2" acrobat LED Adjustable Baffle

# **IC/CCEA New Construction Housing**

Round or Square / Trimmed or Trimless



Wattage	ССТ	Delivered Lumens	Efficacy	
10W	3000K	795lm	79lpw	
15W	3000K	1184lm	79lpw	

Lumens will vary depending on CCT & optic

#### Description

- Acrobat Air Tight IC/Chicago Plenum adjustable baffle delivers over 1150lm through a 2" aperture with four optical distributions. Adjustable mechanism allows for precise aiming up to 35° tilt and 360° rotation. Delivered lumens are maintained in different ceiling
- · No ceiling access required except for certain specified driver configurations

#### Field Replaceable LED Light Engine

- 10W or 15W LED with 2 SDCM binning
- 2700K, 3000K, 3500K or 4000K at 90 CRI
- · Field replaceable optics available in spot, narrow flood, flood or wide flood
- 50,000 hours at 70% lumen maintenance (L70)

#### **Field Replaceable Dimming Driver**

- Power factor > 0.9, 50/60Hz
- · Multiple dimming drivers available
- Complies with IEEEC62.41 surge protection

#### **Adjustability**

Locking 360° horizontal rotation and 35° tilt (Note: 2" ceiling thickness limits mechanism to 25° tilt)

#### Housing

18 gauge galvanized steel housing and junction box with 1/2" trade size knockouts. Includes universal butterfly brackets to accommodate C-Channel, adjustable bar hangers, and EMT. C-Channel is recommended for T-bar ceilings and must be ordered separately. Adjustable wood joist bar hangers are included. Max. ambient temperature: 104°F (40°C)

#### **Ceiling Thickness**

- Accommodates ceiling thickness from 1/2" to 1-1/2" (Extended 2" collar available, must specify)
- Delivered lumens are maintained through entire range

- · Die-cast aluminum cut angle baffle trim with frosted lens in powder coat finishes, consult factory for custom finishes
- · Trimless mud plate and wood ceiling option available

#### **Emergency**

Remote inverter operates for 90 minutes with remote test switch available, requires above ceiling access.

#### Listing/Warranty

- Patent pending
- · Five (5) year limited warranty
- UL listed to US and Canadian standards for wet locations
- Meets ASTM E283 standards
- Meets CEC Title 24 JA8 High Efficacy LED requirements
- CCEA approved Chicago rated







### Housing Order Matrix (Example: A2-IC15S-R00-LCB-24)

Ty	/pe	Wattage	Driver		Aperture	Trim Style	Э	Rev	Extended Collar	Hanger Bar
	?-IC /CP)	<b>10</b> (10W) <b>15</b> (15W)	L3 <sup>1</sup> EL1 <sup>1</sup> EL2 <sup>1</sup>	(ERP, Universal Dim, Triac/ELV/0-10V 1% 120-277V) (Lutron Hi-lume® Fade-to-Black 1% 120-277V) (eldoLED DALI 1% 120-277V) (eldoLED 0-10V 1% 120-277V) (DMX 1% 120-277V) (Remote ERP, Universal Dim, Triac/ELV/0-10V 1% 120-277V)	-R (Round) -S (Square)	, ,	(Flanged) (Trimless) (Wood Ceiling)	00	(blank) (Standard 1-1/2") -2 (Up to 2")	(blank) (Standard) -LCB-24 (24" C-Channel) -LCB-48 (48" C-Channel)

- Above ceiling access requires Accessible from below ceiling Forward and reverse phase dimming at 120V only

#### Trim Order Matrix (Example: A2-5RWH-WH2730-00)

Trim	Aperture	Baffle Finish	Flange Finish	CCT / CRI	Optic	Rev
A2-5	R (Round) S (Square)	WH (White) BL (Black) SA (Satin Aluminum) BZ (Bronze)	(blank) (Trimless / Wood Ceiling) -WH (White) -BL (Black) -SA (Satin Aluminum) -BZ (Bronze)	27 (2700K / 90 CRI) 30 (3000K / 90 CRI) 35 (3500K / 90 CRI) 40 (4000K / 90 CRI)	30 (Narrow Flood) 50 (Flood)	-00

#### **Optics**

A2-10-OPTIC (10° Spot) A2-30-OPTIC (30° Narrow Flood) A2-50-OPTIC (50° Flood) A2-80-OPTIC (80° Wide Flood)

EM-1000 (25W LED Remote Inverter) EM-1002 (10W LED Remote Emergency Driver) EM-1003 (35W LED Remote Inverter) EM-1004 (50W LED Remote Inverter)

Spec-00066 Revised 10/24/2022



# 2" acrobat LED Adjustable Baffle

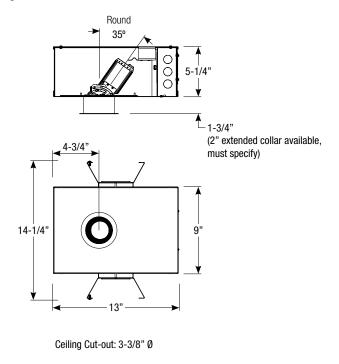
# **IC/CCEA New Construction Housing**

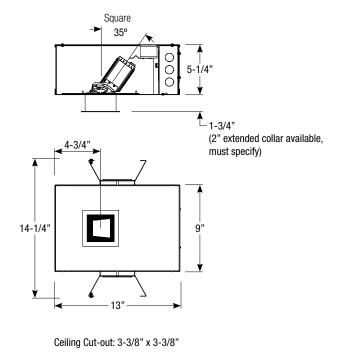
Round or Square / Trimmed or Trimless

Catalog #: Type:
Project: Date:

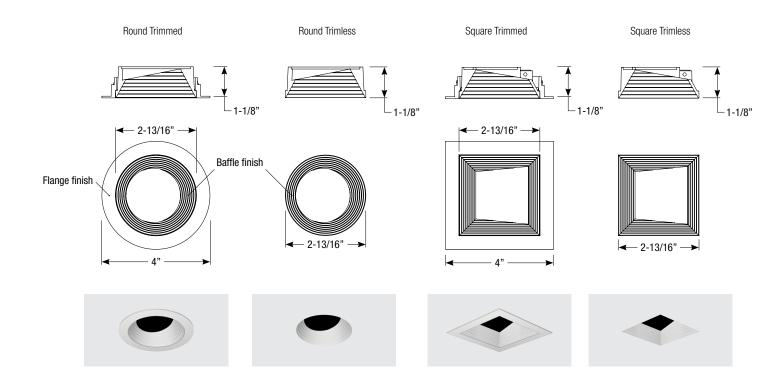
Notes:

## **Housing Dimensions**





### **Trim Dimensions**



Spec-00066 Revised 10/24/2022

